## INNOFACTOR®

The Fastest Growing Technology Company in Nasdaq Finland

Financial Statement for January 1–December 31, 2012 Mikko Karvinen, CFO

February 26, 2013



Gold Application Integration Gold Business Intelligence Gold Content Management Gold Customer Relationship Management Gold Data Platform Gold Digital Marketing Gold Independent Software Vendor (ISV) Gold Portals and Collaboration Gold Web Development

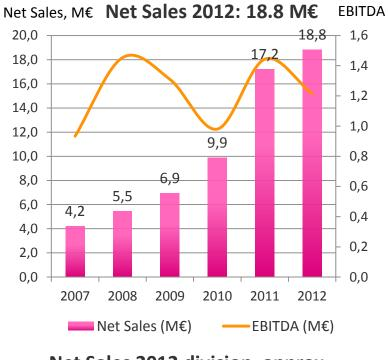
#### www.innofactor.com

© Innofactor Plc 2000–2013

2012 MICROSOFT. PARTNER OF THE YEAR FINALIST

## Innofactor in Brief

- Largest Microsoft-focused IT service provider in Finland
  - **O** System integrator
  - **O** Independent software vendor
- Microsoft Partner of the Year 2011 in Finland and Microsoft Business Intelligence Partner of the Year 2012 in Denmark
- Public Sector Global Finalist of the Year 2012.
- Excellent track record on being able to grow fast and profitably
  - Net sales growth 2008–2012: 34.8 % p.a.
  - EBIT margin 2008–2012: 7.3 % in average
- About 200 employees, 6 offices located in Finland and 1 in Denmark
- **O** Over 1,500 customers
- Listed in NASDAQ OMX Helsinki, about12,000 shareholders

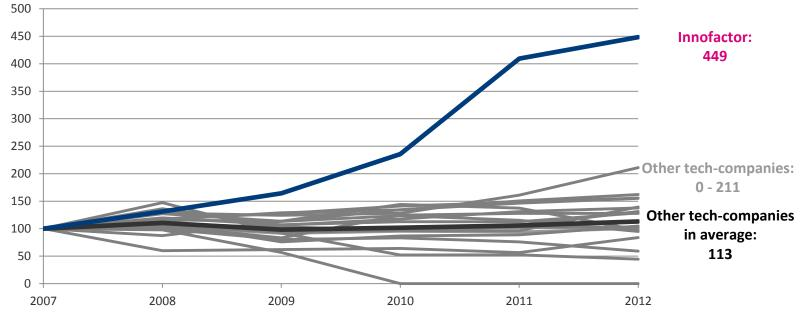


#### Net Sales 2012 division, approx.



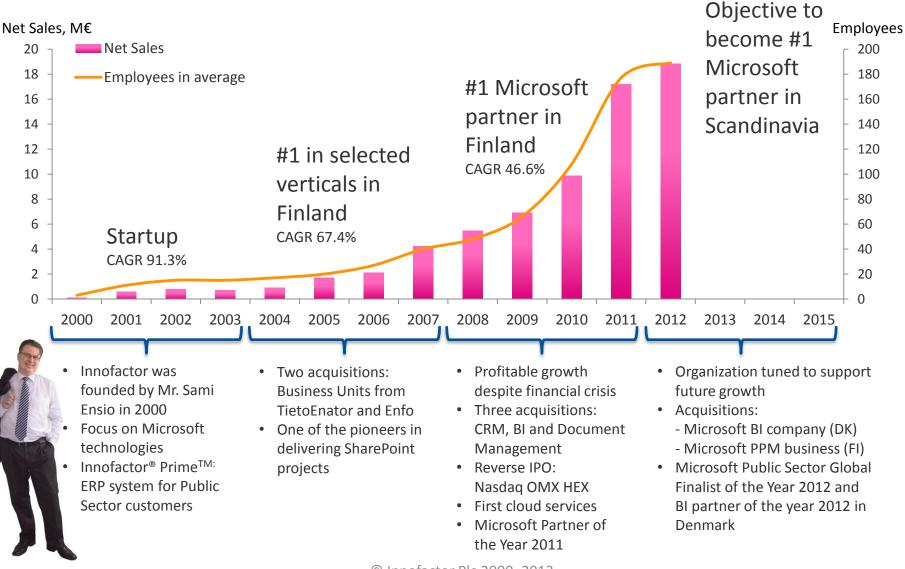
## Innofactor is the Fastest Growing Technology Company in Finnish Stock Exchange

- During last 5 years Innofactor has grown 4.5 times in revenues. During the same period other technology companies in Finnish stock exchange have grown 1.1 times in revenues in average.
- The indexed net sales growth of the 19 technology companies in Finnish stock exchange during the last 5 years has been as follows:



<sup>©</sup> Innofactor Plc 2000–2013

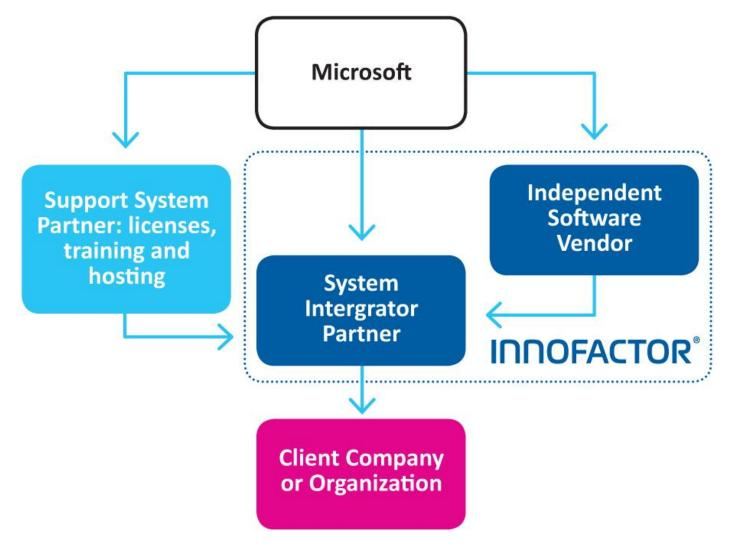
## Innofactor growth track



© Innofactor Plc 2000–2013



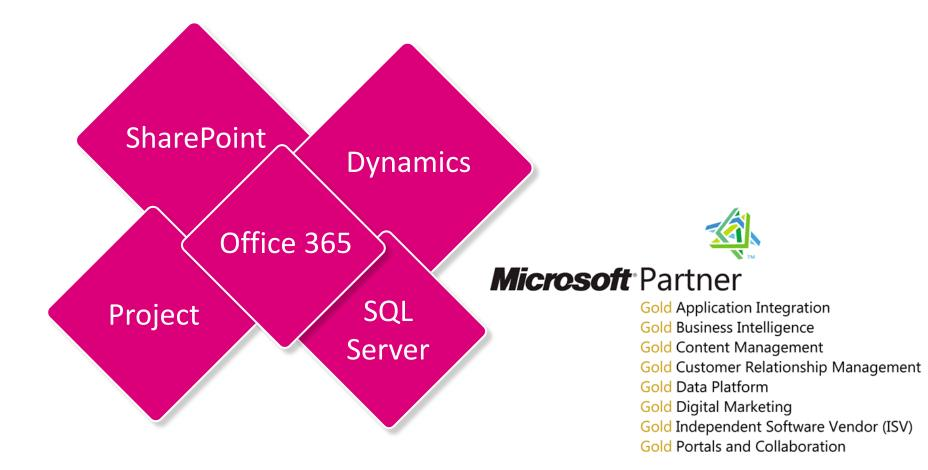
Innofactor operates as part of Microsoft Business solutions ecosystem ...



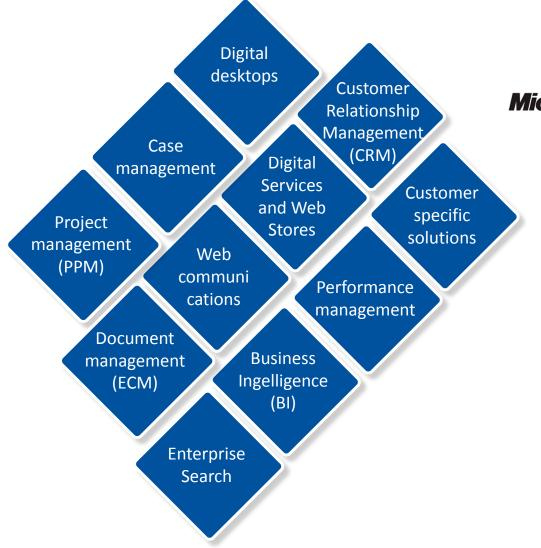
## ...in markets where Microsoft has been growing much faster than the IT market in general

- The IT market analysts estimate that the Global IT Service Markets grew 1 to 2 % globally and is estimated to grow 3 to 5 % in 2013
- The Enterprise Software market is estimated to grow slightly faster and have 4 to 6% growth in 2013
- During 2012 Microsoft has been reporting repeatedly significantly higher growth rates in the areas where Innofactor is focusing. For example:
  - Sharepoint, Lync & Exchange products: >10%
    - Utilized in e.g. Web communications, digital services and BI solutions
  - **o** SQL Server database solutions: **>15%** 
    - Utilized in e.g. BI, document management, project and portfolio management solutions
  - O Dynamics CRM: >30%
    - Utilized in customer relationship management and in custom-built xRM applications

# Innofactor deploys a leading Microsoft platform and expertise...



## ... to build best-of breed solutions ...



Microsoft Partner

Gold Application Integration Gold Business Intelligence Gold Content Management Gold Customer Relationship Management

Gold Data Platform Gold Digital Marketing Gold Independent Software Vendor (ISV) Gold Portals and Collaboration



ISO 9001 ISO/IEC 27001 AQAP-2120

## INNOFACTOR® ... including Value-Added Cloud & Mobile Services ...

Innofactor strives to develop value-adding components by offering:

- Better user experience 0
- 0 More features
- 0 Easier integration
- 0 More cost-effective implementation project

End User Innofactor Content Distribution Service 5 harePoir Customer A Customer C Customer B www.CustomerA.com Online www.CustomerC.com www.CustomerB.com Connec<u>to</u> SharePoint Online Azure CMS Connector SharePoint Connector End User SharePoint CMS Innofactor Multicom Service Dynamics CRM Onlin © Innofactor Plc 2000–2013

Launched July 2011 at Microsoft Worldwide Partner Conference in Los Angeles



## ... to over 1,500 customers in several industries



© Innofactor Plc 2000–2013



Our Vision is ...

## to become

## **#1** provider of Microsoft solutions for corporate clients and organizations in the Nordic Countries

and

# **#1** provider of value-added components for Microsoft's business solutions globally

## **Our Financial Targets for 2015**

- **O** Innofactor aims to grow profitably
- To achieve an average annual growth of 30 to 40 % in years 2011 to 2015 through both organic growth and acquisitions
  - **o** 2011: growth 74.5%
  - **o** 2012: growth 9.4%
- O To achieve an average annual operating profit of 10 to 15 % before depreciation and amortization (EBITDA) in relation to the net sales in years 2011 to 2015
  - o 2011: EBITDA-margin 8.4%
  - **o** 2012: EBITDA-margin 6.5%
- O To keep the cash flow positive and secure good financial standing in all situations

## Innofactor's competitive advantage

- Key trends at the market
  - Consumerization of IT
  - Unification of Devices
  - Increasing Adoption of Cloud & Mobile Services
- **O** Microsoft is well positioned for this change
  - Strong offering in growing Enterprise Applications space (Communication, ERP, CRM, PPM, BI, Office) which being offered hybrid on-premise and from the cloud (e.g. Azure)
  - Windows 8 will provide unified user experience across devices
- O Innofactor's competitive advantage
  - The **#1** player in Microsoft business in Finland and key player in Denmark
  - Unique business model and organizational capabilities in executing both System Integration and Independent Software Vendor strategies
  - Unique track record on fast and profitable growth as well as successful M&As



## Key Achievements in 2012

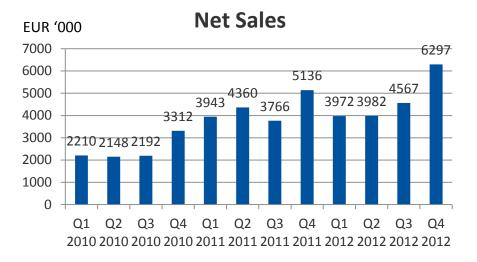
- O New organization was implemented on January 2<sup>nd</sup>, 2012
  - System integrator function (SI) and the software business (Independent Software Vendor, ISV) were separated in different units
  - The Finnish system integrator unit was further divided into four business units
- O Innofactor enters into Danish market by acquiring Bridgeconsulting A/S
  - **o** The leading Microsoft-focused Business Intelligence player
  - Profitable growth since its foundation in 2006.
  - Excellent and satisfied customer base.
- Innofactor acquired a leading Microsoft Project- and Project Portfolio Management Solutions (PPM) business in Finland
- Innofactor was listed among the top global finalists for the 2012 Microsoft Public Sector Government Partner of the Year 2012 Award
- O Innofactor A/S was nominated Microsoft Business Intelligence Partner of the Year 2012 in Denmark

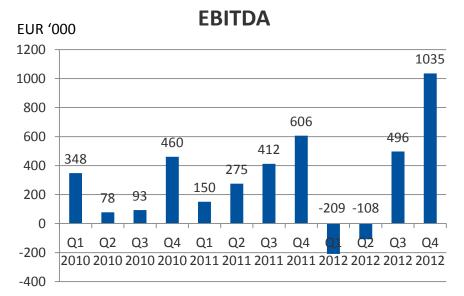
## Q4 2012 results



- The Q4 2012 net sales were EUR 6.3 million, increase of 22.6 % from Q4 2011
- The Q4 2012 EBITDA was EUR 1.0 million, increase of 70.8 % from Q4 2011
- The R&D expenses in Q4 2012 (recognized in the P&L) were EUR 0.5 million, i.e. 8.7% of net sales
- At the end of Q4 2012 equity ratio was 66.1% (74.5 % at end of Q4 2011)
- The group's liquid assets at end of Q4 2012 totaled EUR 0.7 million (EUR 0.7 million at end of Q4 2011)
- Interest bearing debt at end of Q4 2012 was EUR
   1.4 million (EUR 0 million at end of Q4 2011).

## **Quarterly Growth**





- Innofactor has been able to grow 10.0 % per quarter in average (CAGR Q1/2010–Q4/2012)
- Due to the organizational change on January 2, 2012, projects were rearranged, which had a one-off effect of lowering the net sales in January by about EUR 300 thousand
- The EBITDA figures for years 2011-2012 include following extraordinary cost items:
  - Q1 2011: Reverse IPO costs of about EUR 100 thousand
  - Q2 2011: Reverse share split costs of about EUR 200 thousand
  - Q1 2012: The personnel and office space arrangements related to the organizational change on January 2, 2012 led to a one-off costs of about EUR 100 thousand. Together with the project reorganization, these reduced the EBITDA by about EUR 400 thousand
  - Q3 2012: One-off costs of about EUR 150 thousand related to acquisition in Denmark

## January - December 2012 results



- O The 1-12/2012 net sales were EUR 18.8 million, increase of 9.4 % from 1-12/2011
- The 1-12/2012 EBITDA was EUR 1.2 million, decrease of 15.8 % from 1-12/2011
- The R&D expenses in 1-12/2012 (recognized in the P&L) were EUR 2.5 million, i.e. 13.2% of net sales
- O Due to the organizational change on January 2, 2012, projects were rearranged, which had a one-off effect of lowering the net sales in January by about EUR 0.3 million. Additionally, the personnel and office space arrangements related to the organizational change led to a one-off costs of about EUR 0.1 million. In total, these reduced the EBITDA by about EUR 0.4 million
- There where about EUR 150 thousand of extraordinary cost items during Q3 2012 related to acquisition in Denmark.

## Key figures of the group, IFRS

	mo. 1–12 /2012	mo. 1–12 /2011	Change
Net sales, EUR thousand*	18,818	17,205	+9.4%
Operating profit/loss before depreciation and amortization (EBITDA), EUR thousand**	1 215	1 443	-15.8%
percentage of net sales**	6.5%	8.4%	
Operating profit/loss (EBIT), EUR thousand**	620	904	-31.4%
percentage of net sales**	3.3%	4.0%	
Earnings, EUR thousand**	449	687	-34.6%
percentage of net sales**	2.4%	4.0%	
Shareholders' equity, EUR thousand	13,760	12,905	+6.6%
Interest bearing debt, EUR thousand	1,393	0	+100.0%
Cash and equivalents, EUR thousand	656	696	-6.1%
Deferred tax assets, EUR thousand	7,767	7,895	-1.6%
Return on equity***	3.4%	5.5%	
Return on investment***	4.5%	7.2%	
Net gearing	5.4%	-5.4%	
Equity ratio	66.1%	74.5%	
Research and development, EUR thousand	2,488	2,086	+19.3%
percentage of net sales	13.2%	12.1%	
Personnel on average during the review period	189	177	+6.8%
Personnel at the end of the review period	193	189	+2.1%
Number of shares at the end of the review period****	30,165,900	29,261,800	+3.1%
Earnings per share (EUR)****	0.0150	0.0235	-36.2%
Shareholders' equity per share (EUR)****	0.460	0.441	+4.3%

\* Due to the organizational change on January 2, 2012, projects were rearranged, which had a one-off effect of lowering the net sales in January by about EUR 0.3 million. \*\* Due to the organizational change on January 2, 2012, projects were rearranged, which had a one-off effect of lowering the net sales in January by about EUR 0.3 million. Additionally, the personnel and office space arrangements related to the organizational change led to a one-off cost of about EUR 0.1 million. In total, these reduced the EBITDA by about EUR 0.4 million. Additionally, the acquisition made on July 5, 2012, resulted in a one-off cost of about EUR 150 thousand in the review period July 1–September 30, 2012. \*\*\* The percentages for the return on equity and return on investment have been adjusted to correspond with the figures for a 12-month period.

\*\*\*\* In accordance with the decision of the Innofactor PIc's Annual General Meeting on April 28, 2011, twenty old shares were consolidated into one new share (registered in the Trade Register on May 7, 2011), which reduced the total number of shares to 1/20 of the previous number. The key figures presented in the table have been adjusted to correspond with the current number of shares.

## Guidance for 2013 and Dividend policy

#### **Guidance for 2013**

Innofactor's net sales in 2013 are expected to be about EUR 24 million (2012: EUR 18,818 thousand). Operating profit before depreciation and amortization (EBITDA) in 2013 is expected to be about EUR 2 million (2012: EUR 1,215 thousand).

#### **Dividend Policy**

- Innofactor is a growing company and intends to use its operating profit on actions promoting growth, for example, on realizing mergers.
- To provide an opportunity for the shareholders to distribute, from the part of the operating profit exceeding 10 % before depreciation and amortization (EBITDA), the maximum dividend allowed by the state of the business
- The Board of Directors proposes that Innofactor Plc should not pay any dividend for the financial period of 2012.

## INNOFACTOR<sup>®</sup> Largest shareholders as of December 31, 2012

Additionally, on December 31, 2012, Innofactor Plc had a total of 276,000 Innofactor shares in its possession.

1.       Ensio Sami       7,400,000       24.52%         Ensio Sami       5,226,240       17.32%         minor under guardianship       724,588       2.40%         minor under guardianship       724,586       2.40%         minor under guardianship       724,586       2.40%         2.       Tilman Tuomo Tapani       2,86,777       9.57%         Tilman Tuomo Tapani       2,747,492       9.11%         Mpire Capital Oy       139,285       0.46%         3.       Salminen Jyrki Kalle Tapio       2,747,492       9.11%         4.       Laiho Rami Tapani       1,489,888       4.94%         5.       Linturi Kaija and Risto       1,367,011       4.53%         6.       Mäki Antti-Jussi       1,310,201       4.34%         7.       Lampi Mikko Olavi       1,045,543       3.47%         8.       Ärje Matias Juhanpoika       946,278       3.14%         9.       Luostarinen Juha Markku T       929,438       0.08%         10.       Riski Tuomas Mikael       865,052       2.87%         11.       Jokinen Klaus Antero       564,111       1.87%         12. <th>Nam</th> <th>ie</th> <th>Number of shares</th> <th>% of share capital</th>	Nam	ie	Number of shares	% of share capital																																																																																																														
minor under guardianship       724,588       2.40%         minor under guardianship       724,586       2.40%         minor under guardianship       724,586       2.40%         2.       Tilman Tuomo Tapani       2,886,777       9.57%         Tilman Tuomo Tapani       2,747,492       9.11%         Mpire Capital Oy       139,285       0.46%         3.       Salminen Jyrki Kalle Tapio       2,747,492       9.11%         4.       Laiho Rami Tapani       1,489,888       4.94%         5.       Linturi Kaija and Risto       1,367,011       4.53%         8.       Linturi Oyj       539,707       1.79%         Linturi Kaija       440,000       1.46%         Linturi Kaija       1,310,201       4.34%         6.       Mäki Antti-Jussi       1,310,201       4.34%         7.       Lampi Mikko Olavi       1,045,543       3.47%         8.       Ärje Matias Juhanpoika       946,278       3.14%         9.       Luostarinen Juha Markku T       929,438       3.08%         10.       Riski Tuomas Mikael       65,052       2.87%         11.       Jokinen Klaus	1.	Ensio Sami	7,400,000	24.52%																																																																																																														
minor under guardianship       724,586       2.40%         minor under guardianship       724,586       2.40%         2.       Tilman Tuomo Tapani       2,886,777       9.57%         Tilman Tuomo Tapani       2,747,492       9.11%         Mpire Capital Oy       139,285       0.46%         3.       Salminen Jyrki Kalle Tapio       2,747,492       9.11%         4.       Laiho Rami Tapani       1,489,888       4.94%         5.       Linturi Kaija and Risto       1,367,011       4.53%         7.       Linturi Oyj       539,707       1.79%         Linturi Kaija       440,000       1.46%         Linturi Kaija       1,310,201       4.34%         6.       Mäki Antti-Jussi       1,310,201       4.34%         7.       Lampi Mikko Olavi       1,045,543       3.47%         8.       Ärje Matias Juhanpoika       946,278       3.14%         9.       Luostarinen Juha Markku T       929,438       3.08%         10.       Riski Tuomas Mikael       507,468       1.68%         13.       Kukkonen Heikki-Harri       398,946       1.32%         14.		Ensio Sami	5,226,240	17.32%																																																																																																														
minor under guardianship       724,586       2.40%         2.       Tilman Tuomo Tapani       2,886,777       9.57%         Tilman Tuomo Tapani       2,747,492       9.11%         Mpire Capital Oy       139,285       0.46%         3.       Salminen Jyrki Kalle Tapio       2,747,492       9.11%         4.       Laiho Rami Tapani       1,489,888       4.94%         5.       Linturi Kaija and Risto       1,367,011       4.53%         7.       Linturi Kaija       440,000       1.46%         Linturi Risto       387,304       1.28%         6.       Mäki Antti-Jussi       1,310,201       4.34%         7.       Lampi Mikko Olavi       1,045,543       3.47%         8.       Ärje Matias Juhanpoika       946,278       3.14%         9.       Luostarinen Juha Markku T       929,438       3.08%         10.       Riski Tuomas Mikael       865,052       2.87%         11.       Jokinen Klaus Antero       564,111       1.87%         12.       Muukkonen Teemu Heikki       507,468       1.68%         13.       Kukkonen Heikki-Harri       398,946       1.32%		minor under guardianship	724,588	2.40%																																																																																																														
2.     Tilman Tuono Tapani     2,886,777     9,57%       1     Tilman Tuono Tapani     2,747,492     9,11%       Mpire Capital Oy     139,285     0.46%       3.     Salminen Jyrki Kalle Tapio     2,747,492     9,11%       4.     Laiho Rami Tapani     1,489,888     4.94%       5.     Linturi Kaija and Risto     1,367,011     4.53%       7.     Linturi Oyj     539,707     1.79%       Linturi Raija     440,000     1.46%       Linturi Risto     387,304     1.28%       6.     Mäki Antti-Jussi     1,310,201     4.34%       7.     Lampi Mikko Olavi     1,045,543     3.47%       8.     Ärje Matias Juhanpoika     946,278     3.14%       9.     Luostarinen Juha Markku T     929,438     3.08%       10.     Riski Tuomas Mikael     865,052     2.87%       11.     Jokinen Klaus Antero     564,111     1.87%       12.     Muukkonen Teemu Heikki     507,468     1.68%       13.     Kukkonen Heikki-Harri     398,946     1.32%       14.     Järvenpää Janne-Olli     372,804     1.24%<		minor under guardianship	724,586	2.40%																																																																																																														
Tilman Tuomo Tapani     2,747,492     9.11%       Mpire Capital Oy     139,285     0.46%       3.     Salminen Jyrki Kalle Tapio     2,747,492     9.11%       4.     Laiho Rami Tapani     1,489,888     4.94%       5.     Linturi Kaija and Risto     1,367,011     4.53%       6.     Nituri Kaija     440,000     1.46%       1.inturi Riaja     440,000     1.46%       1.inturi Riaja     1,310,201     4.34%       6.     Mäki Antti-Jussi     1,310,201     4.34%       7.     Lampi Mikko Olavi     1,045,543     3.47%       8.     Ärje Matias Juhanpoika     946,278     3.14%       9.     Luostarinen Juha Markku T     929,438     3.08%       10.     Riski Tuomas Mikael     865,052     2.87%       11.     Jokinen Klaus Antero     564,111     1.87%       12.     Muukkonen Teemu Heikki     507,468     1.68%       13.     Kukkonen Heikki-Harri     398,946     1.32%       14.     Järvenpää Janne-Olli     372,804     1.24%       15.     Ementor Norge As     269,299     0.89%		minor under guardianship	724,586	2.40%																																																																																																														
Mpire Capital Oy       139,285       0.46%         3.       Salminen Jyrki Kalle Tapio       2,747,492       9.11%         4.       Laiho Rami Tapani       1,489,888       4.94%         5.       Linturi Kaija and Risto       1,367,011       4.53%         6.       Linturi Oyj       539,707       1.79%         1.inturi Kaija       440,000       1.46%         1.inturi Risto       387,304       1.28%         6.       Mäki Antti-Jussi       1,045,543       3.47%         7.       Lampi Mikko Olavi       1,045,543       3.47%         8.       Ärje Matias Juhanpoika       946,278       3.14%         9.       Luostarinen Juha Markku T       929,438       3.08%         10.       Riski Tuomas Mikael       865,052       2.87%         11.       Jokinen Klaus Antero       564,111       1.87%         12.       Muukonen Teemu Heikki       398,946       1.32%         13.       Kukkonen Heikki-Harri       398,946       1.32%         14.       Järvenpää Janne-Olli       372,804       1.24%         15.       Ementor Norge As       269,299       0.89%<	2.	Tilman Tuomo Tapani	2,886,777	9.57%																																																																																																														
3.     Salminen Jyrki Kalle Tapio     2,747,492     9.11%       4.     Laiho Rami Tapani     1,489,888     4.94%       5.     Linturi Kaija and Risto     1,367,011     4.53%       7.     Linturi Kaija     440,000     1.46%       Linturi Risto     387,304     1.28%       6.     Mäki Antti-Jussi     1,310,201     4.34%       7.     Lampi Mikko Olavi     1,045,543     3.47%       8.     Ärje Matias Juhanpoika     946,278     3.14%       9.     Luostarinen Juha Markku T     929,438     3.08%       10.     Riski Tuomas Mikael     865,052     2.87%       11.     Jokinen Klaus Antero     564,111     1.87%       12.     Muukkonen Teemu Heikki     507,468     1.68%       13.     Kukkonen Heikki-Harri     398,946     1.32%       14.     Järvenpää Janne-Olli     372,804     1.24%       15.     Ementor Norge As     269,299     0.89%       16.     Laiho Jari Olavi     266,851     0.88%       17.     Gerdt Aino-Maija     180,000     0.60% <tr td="">     18.     Myllys Mikko Juhani<td></td><td>Tilman Tuomo Tapani</td><td>2,747,492</td><td>9.11%</td></tr> <tr><td>4.     Laiho Rami Tapani     1,489,888     4.94%       5.     Linturi Kaija and Risto     1,367,011     4.53%       R. Linturi Oyj     539,707     1.79%       Linturi Kaija     440,000     1.46%       Linturi Risto     387,304     1.28%       6.     Mäki Antti-Jussi     1,310,201     4.34%       7.     Lampi Mikko Olavi     1,045,543     3.47%       8.     Ärje Matias Juhanpoika     946,278     3.14%       9.     Luostarinen Juha Markku T     929,438     3.08%       10.     Riski Tuomas Mikael     865,052     2.87%       11.     Jokinen Klaus Antero     564,111     1.87%       12.     Muukkonen Teemu Heikki     507,468     1.68%       13.     Kukkonen Heikki-Harri     398,946     1.32%       14.     Järvenpää Janne-Olli     372,804     1.24%       15.     Ementor Norge As     269,299     0.89%       16.     Laiho Jari Olavi     266,851     0.88%       17.     Gerdt Aino-Maija     180,000     0.60%       18.     Myllys Mikko Juhani     176,981     0.59%   <!--</td--><td></td><td>Mpire Capital Oy</td><td>139,285</td><td>0.46%</td></td></tr> <tr><td>5.     Linturi Kaija and Risto     1,367,011     4.53%       R. Linturi Oyj     539,707     1.79%       Linturi Kaija     440,000     1.46%       Linturi Risto     387,304     1.28%       6.     Mäki Antti-Jussi     1,310,201     4.34%       7.     Lampi Mikko Olavi     1,045,543     3.47%       8.     Ärje Matias Juhanpoika     946,278     3.14%       9.     Luostarinen Juha Markku T     929,438     3.08%       10.     Riski Tuomas Mikael     865,052     2.87%       11.     Jokinen Klaus Antero     564,111     1.87%       12.     Muukkonen Teemu Heikki     507,468     1.68%       13.     Kukkonen Heikki-Harri     398,946     1.32%       14.     Järvenpää Janne-Olli     372,804     1.24%       15.     Ementor Norge As     269,299     0.89%       16.     Laiho Jari Olavi     266,851     0.88%       17.     Gerdt Aino-Maija     180,000     0.60%       18.     Myllys Mikko Juhani     176,981     0.59%       19.     Nurmi Mika     139,553     0.46%  <!--</td--><td>3.</td><td>Salminen Jyrki Kalle Tapio</td><td>2,747,492</td><td>9.11%</td></td></tr> <tr><td>R. Linturi Oyj     539,707     1.79%       Linturi Kaija     440,000     1.46%       Linturi Risto     387,304     1.28%       6.     Mäki Antti-Jussi     1,310,201     4.34%       7.     Lampi Mikko Olavi     1,045,543     3.47%       8.     Ärje Matias Juhanpoika     946,278     3.14%       9.     Luostarinen Juha Markku T     929,438     3.08%       10.     Riski Tuomas Mikael     865,052     2.87%       11.     Jokinen Klaus Antero     564,111     1.87%       12.     Muukkonen Teemu Heikki     507,468     1.68%       13.     Kukkonen Heikki-Harri     398,946     1.32%       14.     Järvenpää Janne-Olli     372,804     1.24%       15.     Ementor Norge As     269,299     0.89%       16.     Laiho Jari Olavi     266,851     0.88%       17.     Gerdt Aino-Maija     180,000     0.60%       18.     Myllys Mikko Juhani     176,981     0.59%       19.     Nurmi Mika     139,553     0.46%</td><td>4.</td><td>Laiho Rami Tapani</td><td>1,489,888</td><td>4.94%</td></tr> <tr><td>Linturi Kaija440,0001.46%Linturi Risto387,3041.28%6.Mäki Antti-Jussi1,310,2014.34%7.Lampi Mikko Olavi1,045,5433.47%8.Ärje Matias Juhanpoika946,2783.14%9.Luostarinen Juha Markku T929,4383.08%10.Riski Tuomas Mikael865,0522.87%11.Jokinen Klaus Antero564,1111.87%12.Muukkonen Teemu Heikki507,4681.68%13.Kukkonen Heikki-Harri398,9461.32%14.Järvenpää Janne-Olli372,8041.24%15.Ementor Norge As269,2990.89%16.Laiho Jari Olavi266,8510.88%17.Gerdt Aino-Maija180,0000.60%18.Myllys Mikko Juhani176,9810.59%19.Nurmi Mika139,5530.46%</td><td>5.</td><td>Linturi Kaija and Risto</td><td>1,367,011</td><td>4.53%</td></tr> <tr><td>Linturi Risto387,3041.28%6.Mäki Antti-Jussi1,310,2014.34%7.Lampi Mikko Olavi1,045,5433.47%8.Ärje Matias Juhanpoika946,2783.14%9.Luostarinen Juha Markku T929,4383.08%10.Riski Tuomas Mikael865,0522.87%11.Jokinen Klaus Antero564,1111.87%12.Muukkonen Teemu Heikki507,4681.68%13.Kukkonen Heikki-Harri398,9461.32%14.Järvenpää Janne-Olli372,8041.24%15.Ementor Norge As269,2990.89%16.Laiho Jari Olavi266,8510.88%17.Gerdt Aino-Maija180,0000.60%18.Myllys Mikko Juhani176,9810.59%19.Nurmi Mika139,5530.46%</td><td></td><td>R. Linturi Oyj</td><td>539,707</td><td>1.79%</td></tr> <tr><td>6.Mäki Antti-Jussi1,310,2014.34%7.Lampi Mikko Olavi1,045,5433.47%8.Ärje Matias Juhanpoika946,2783.14%9.Luostarinen Juha Markku T929,4383.08%10.Riski Tuomas Mikael865,0522.87%11.Jokinen Klaus Antero564,1111.87%12.Muukkonen Teemu Heikki507,4681.68%13.Kukkonen Heikki-Harri398,9461.32%14.Järvenpää Janne-Olli372,8041.24%15.Ementor Norge As269,2990.89%16.Laiho Jari Olavi266,8510.88%17.Gerdt Aino-Maija180,0000.60%18.Myllys Mikko Juhani176,9810.59%19.Nurmi Mika139,5530.46%</td><td></td><td>Linturi Kaija</td><td>440,000</td><td>1.46%</td></tr> <tr><td>7.     Lampi Mikko Olavi     1,045,543     3.47%       8.     Ärje Matias Juhanpoika     946,278     3.14%       9.     Luostarinen Juha Markku T     929,438     3.08%       10.     Riski Tuomas Mikael     865,052     2.87%       11.     Jokinen Klaus Antero     564,111     1.87%       12.     Muukkonen Teemu Heikki     507,468     1.68%       13.     Kukkonen Heikki-Harri     398,946     1.32%       14.     Järvenpää Janne-Olli     372,804     1.24%       15.     Ementor Norge As     269,299     0.89%       16.     Laiho Jari Olavi     266,851     0.88%       17.     Gerdt Aino-Maija     180,000     0.60%       18.     Myllys Mikko Juhani     176,981     0.59%       19.     Nurmi Mika     139,553     0.46%</td><td></td><td>Linturi Risto</td><td>387,304</td><td>1.28%</td></tr> <tr><td>8.     Ärje Matias Juhanpoika     946,278     3.14%       9.     Luostarinen Juha Markku T     929,438     3.08%       10.     Riski Tuomas Mikael     865,052     2.87%       11.     Jokinen Klaus Antero     564,111     1.87%       12.     Muukkonen Teemu Heikki     507,468     1.68%       13.     Kukkonen Heikki-Harri     398,946     1.32%       14.     Järvenpää Janne-Olli     372,804     1.24%       15.     Ementor Norge As     269,299     0.89%       16.     Laiho Jari Olavi     266,851     0.88%       17.     Gerdt Aino-Maija     180,000     0.60%       18.     Myllys Mikko Juhani     176,981     0.59%       19.     Nurmi Mika     139,553     0.46%</td><td>6.</td><td>Mäki Antti-Jussi</td><td>1,310,201</td><td>4.34%</td></tr> <tr><td>9.     Luostarinen Juha Markku T     929,438     3.08%       10.     Riski Tuomas Mikael     865,052     2.87%       11.     Jokinen Klaus Antero     564,111     1.87%       12.     Muukkonen Teemu Heikki     507,468     1.68%       13.     Kukkonen Heikki-Harri     398,946     1.32%       14.     Järvenpää Janne-Olli     372,804     1.24%       15.     Ementor Norge As     269,299     0.89%       16.     Laiho Jari Olavi     266,851     0.88%       17.     Gerdt Aino-Maija     180,000     0.60%       18.     Myllys Mikko Juhani     176,981     0.59%       19.     Nurmi Mika     139,553     0.46%</td><td>7.</td><td>Lampi Mikko Olavi</td><td>1,045,543</td><td>3.47%</td></tr> <tr><td>10.Riski Tuomas Mikael865,0522.87%11.Jokinen Klaus Antero564,1111.87%12.Muukkonen Teemu Heikki507,4681.68%13.Kukkonen Heikki-Harri398,9461.32%14.Järvenpää Janne-Olli372,8041.24%15.Ementor Norge As269,2990.89%16.Laiho Jari Olavi266,8510.88%17.Gerdt Aino-Maija180,0000.60%18.Myllys Mikko Juhani176,9810.59%19.Nurmi Mika139,5530.46%</td><td>8.</td><td>Ärje Matias Juhanpoika</td><td>946,278</td><td>3.14%</td></tr> <tr><td>11.     Jokinen Klaus Antero     564,111     1.87%       12.     Muukkonen Teemu Heikki     507,468     1.68%       13.     Kukkonen Heikki-Harri     398,946     1.32%       14.     Järvenpää Janne-Olli     372,804     1.24%       15.     Ementor Norge As     269,299     0.89%       16.     Laiho Jari Olavi     266,851     0.88%       17.     Gerdt Aino-Maija     180,000     0.60%       18.     Myllys Mikko Juhani     176,981     0.59%       19.     Nurmi Mika     139,553     0.46%</td><td>9.</td><td>Luostarinen Juha Markku T</td><td>929,438</td><td>3.08%</td></tr> <tr><td>12.     Muukkonen Teemu Heikki     507,468     1.68%       13.     Kukkonen Heikki-Harri     398,946     1.32%       14.     Järvenpää Janne-Olli     372,804     1.24%       15.     Ementor Norge As     269,299     0.89%       16.     Laiho Jari Olavi     266,851     0.88%       17.     Gerdt Aino-Maija     180,000     0.60%       18.     Myllys Mikko Juhani     176,981     0.59%       19.     Nurmi Mika     139,553     0.46%</td><td>10.</td><td>Riski Tuomas Mikael</td><td>865,052</td><td>2.87%</td></tr> <tr><td>13.     Kukkonen Heikki-Harri     398,946     1.32%       14.     Järvenpää Janne-Olli     372,804     1.24%       15.     Ementor Norge As     269,299     0.89%       16.     Laiho Jari Olavi     266,851     0.88%       17.     Gerdt Aino-Maija     180,000     0.60%       18.     Myllys Mikko Juhani     176,981     0.59%       19.     Nurmi Mika     139,553     0.46%</td><td>11.</td><td>Jokinen Klaus Antero</td><td>564,111</td><td>1.87%</td></tr> <tr><td>14.Järvenpää Janne-Olli372,8041.24%15.Ementor Norge As269,2990.89%16.Laiho Jari Olavi266,8510.88%17.Gerdt Aino-Maija180,0000.60%18.Myllys Mikko Juhani176,9810.59%19.Nurmi Mika139,5530.46%</td><td>12.</td><td>Muukkonen Teemu Heikki</td><td>507,468</td><td>1.68%</td></tr> <tr><td>15.Ementor Norge As269,2990.89%16.Laiho Jari Olavi266,8510.88%17.Gerdt Aino-Maija180,0000.60%18.Myllys Mikko Juhani176,9810.59%19.Nurmi Mika139,5530.46%</td><td>13.</td><td>Kukkonen Heikki-Harri</td><td>398,946</td><td>1.32%</td></tr> <tr><td>16.     Laiho Jari Olavi     266,851     0.88%       17.     Gerdt Aino-Maija     180,000     0.60%       18.     Myllys Mikko Juhani     176,981     0.59%       19.     Nurmi Mika     139,553     0.46%</td><td>14.</td><td>Järvenpää Janne-Olli</td><td>372,804</td><td>1.24%</td></tr> <tr><td>17.Gerdt Aino-Maija180,0000.60%18.Myllys Mikko Juhani176,9810.59%19.Nurmi Mika139,5530.46%</td><td>15.</td><td>Ementor Norge As</td><td>269,299</td><td>0.89%</td></tr> <tr><td>18.   Myllys Mikko Juhani   176,981   0.59%     19.   Nurmi Mika   139,553   0.46%</td><td>16.</td><td>Laiho Jari Olavi</td><td>266,851</td><td>0.88%</td></tr> <tr><td>19. Nurmi Mika 139,553 0.46%</td><td>17.</td><td>Gerdt Aino-Maija</td><td>180,000</td><td>0.60%</td></tr> <tr><td></td><td>18.</td><td>Myllys Mikko Juhani</td><td>176,981</td><td>0.59%</td></tr> <tr><td>20.Hervonen Antti Henrikki133,8800.44%</td><td>19.</td><td>Nurmi Mika</td><td>139,553</td><td>0.46%</td></tr> <tr><td></td><td>20.</td><td>Hervonen Antti Henrikki</td><td>133,880</td><td>0.44%</td></tr>		Tilman Tuomo Tapani	2,747,492	9.11%	4.     Laiho Rami Tapani     1,489,888     4.94%       5.     Linturi Kaija and Risto     1,367,011     4.53%       R. Linturi Oyj     539,707     1.79%       Linturi Kaija     440,000     1.46%       Linturi Risto     387,304     1.28%       6.     Mäki Antti-Jussi     1,310,201     4.34%       7.     Lampi Mikko Olavi     1,045,543     3.47%       8.     Ärje Matias Juhanpoika     946,278     3.14%       9.     Luostarinen Juha Markku T     929,438     3.08%       10.     Riski Tuomas Mikael     865,052     2.87%       11.     Jokinen Klaus Antero     564,111     1.87%       12.     Muukkonen Teemu Heikki     507,468     1.68%       13.     Kukkonen Heikki-Harri     398,946     1.32%       14.     Järvenpää Janne-Olli     372,804     1.24%       15.     Ementor Norge As     269,299     0.89%       16.     Laiho Jari Olavi     266,851     0.88%       17.     Gerdt Aino-Maija     180,000     0.60%       18.     Myllys Mikko Juhani     176,981     0.59% </td <td></td> <td>Mpire Capital Oy</td> <td>139,285</td> <td>0.46%</td>		Mpire Capital Oy	139,285	0.46%	5.     Linturi Kaija and Risto     1,367,011     4.53%       R. Linturi Oyj     539,707     1.79%       Linturi Kaija     440,000     1.46%       Linturi Risto     387,304     1.28%       6.     Mäki Antti-Jussi     1,310,201     4.34%       7.     Lampi Mikko Olavi     1,045,543     3.47%       8.     Ärje Matias Juhanpoika     946,278     3.14%       9.     Luostarinen Juha Markku T     929,438     3.08%       10.     Riski Tuomas Mikael     865,052     2.87%       11.     Jokinen Klaus Antero     564,111     1.87%       12.     Muukkonen Teemu Heikki     507,468     1.68%       13.     Kukkonen Heikki-Harri     398,946     1.32%       14.     Järvenpää Janne-Olli     372,804     1.24%       15.     Ementor Norge As     269,299     0.89%       16.     Laiho Jari Olavi     266,851     0.88%       17.     Gerdt Aino-Maija     180,000     0.60%       18.     Myllys Mikko Juhani     176,981     0.59%       19.     Nurmi Mika     139,553     0.46% </td <td>3.</td> <td>Salminen Jyrki Kalle Tapio</td> <td>2,747,492</td> <td>9.11%</td>	3.	Salminen Jyrki Kalle Tapio	2,747,492	9.11%	R. Linturi Oyj     539,707     1.79%       Linturi Kaija     440,000     1.46%       Linturi Risto     387,304     1.28%       6.     Mäki Antti-Jussi     1,310,201     4.34%       7.     Lampi Mikko Olavi     1,045,543     3.47%       8.     Ärje Matias Juhanpoika     946,278     3.14%       9.     Luostarinen Juha Markku T     929,438     3.08%       10.     Riski Tuomas Mikael     865,052     2.87%       11.     Jokinen Klaus Antero     564,111     1.87%       12.     Muukkonen Teemu Heikki     507,468     1.68%       13.     Kukkonen Heikki-Harri     398,946     1.32%       14.     Järvenpää Janne-Olli     372,804     1.24%       15.     Ementor Norge As     269,299     0.89%       16.     Laiho Jari Olavi     266,851     0.88%       17.     Gerdt Aino-Maija     180,000     0.60%       18.     Myllys Mikko Juhani     176,981     0.59%       19.     Nurmi Mika     139,553     0.46%	4.	Laiho Rami Tapani	1,489,888	4.94%	Linturi Kaija440,0001.46%Linturi Risto387,3041.28%6.Mäki Antti-Jussi1,310,2014.34%7.Lampi Mikko Olavi1,045,5433.47%8.Ärje Matias Juhanpoika946,2783.14%9.Luostarinen Juha Markku T929,4383.08%10.Riski Tuomas Mikael865,0522.87%11.Jokinen Klaus Antero564,1111.87%12.Muukkonen Teemu Heikki507,4681.68%13.Kukkonen Heikki-Harri398,9461.32%14.Järvenpää Janne-Olli372,8041.24%15.Ementor Norge As269,2990.89%16.Laiho Jari Olavi266,8510.88%17.Gerdt Aino-Maija180,0000.60%18.Myllys Mikko Juhani176,9810.59%19.Nurmi Mika139,5530.46%	5.	Linturi Kaija and Risto	1,367,011	4.53%	Linturi Risto387,3041.28%6.Mäki Antti-Jussi1,310,2014.34%7.Lampi Mikko Olavi1,045,5433.47%8.Ärje Matias Juhanpoika946,2783.14%9.Luostarinen Juha Markku T929,4383.08%10.Riski Tuomas Mikael865,0522.87%11.Jokinen Klaus Antero564,1111.87%12.Muukkonen Teemu Heikki507,4681.68%13.Kukkonen Heikki-Harri398,9461.32%14.Järvenpää Janne-Olli372,8041.24%15.Ementor Norge As269,2990.89%16.Laiho Jari Olavi266,8510.88%17.Gerdt Aino-Maija180,0000.60%18.Myllys Mikko Juhani176,9810.59%19.Nurmi Mika139,5530.46%		R. Linturi Oyj	539,707	1.79%	6.Mäki Antti-Jussi1,310,2014.34%7.Lampi Mikko Olavi1,045,5433.47%8.Ärje Matias Juhanpoika946,2783.14%9.Luostarinen Juha Markku T929,4383.08%10.Riski Tuomas Mikael865,0522.87%11.Jokinen Klaus Antero564,1111.87%12.Muukkonen Teemu Heikki507,4681.68%13.Kukkonen Heikki-Harri398,9461.32%14.Järvenpää Janne-Olli372,8041.24%15.Ementor Norge As269,2990.89%16.Laiho Jari Olavi266,8510.88%17.Gerdt Aino-Maija180,0000.60%18.Myllys Mikko Juhani176,9810.59%19.Nurmi Mika139,5530.46%		Linturi Kaija	440,000	1.46%	7.     Lampi Mikko Olavi     1,045,543     3.47%       8.     Ärje Matias Juhanpoika     946,278     3.14%       9.     Luostarinen Juha Markku T     929,438     3.08%       10.     Riski Tuomas Mikael     865,052     2.87%       11.     Jokinen Klaus Antero     564,111     1.87%       12.     Muukkonen Teemu Heikki     507,468     1.68%       13.     Kukkonen Heikki-Harri     398,946     1.32%       14.     Järvenpää Janne-Olli     372,804     1.24%       15.     Ementor Norge As     269,299     0.89%       16.     Laiho Jari Olavi     266,851     0.88%       17.     Gerdt Aino-Maija     180,000     0.60%       18.     Myllys Mikko Juhani     176,981     0.59%       19.     Nurmi Mika     139,553     0.46%		Linturi Risto	387,304	1.28%	8.     Ärje Matias Juhanpoika     946,278     3.14%       9.     Luostarinen Juha Markku T     929,438     3.08%       10.     Riski Tuomas Mikael     865,052     2.87%       11.     Jokinen Klaus Antero     564,111     1.87%       12.     Muukkonen Teemu Heikki     507,468     1.68%       13.     Kukkonen Heikki-Harri     398,946     1.32%       14.     Järvenpää Janne-Olli     372,804     1.24%       15.     Ementor Norge As     269,299     0.89%       16.     Laiho Jari Olavi     266,851     0.88%       17.     Gerdt Aino-Maija     180,000     0.60%       18.     Myllys Mikko Juhani     176,981     0.59%       19.     Nurmi Mika     139,553     0.46%	6.	Mäki Antti-Jussi	1,310,201	4.34%	9.     Luostarinen Juha Markku T     929,438     3.08%       10.     Riski Tuomas Mikael     865,052     2.87%       11.     Jokinen Klaus Antero     564,111     1.87%       12.     Muukkonen Teemu Heikki     507,468     1.68%       13.     Kukkonen Heikki-Harri     398,946     1.32%       14.     Järvenpää Janne-Olli     372,804     1.24%       15.     Ementor Norge As     269,299     0.89%       16.     Laiho Jari Olavi     266,851     0.88%       17.     Gerdt Aino-Maija     180,000     0.60%       18.     Myllys Mikko Juhani     176,981     0.59%       19.     Nurmi Mika     139,553     0.46%	7.	Lampi Mikko Olavi	1,045,543	3.47%	10.Riski Tuomas Mikael865,0522.87%11.Jokinen Klaus Antero564,1111.87%12.Muukkonen Teemu Heikki507,4681.68%13.Kukkonen Heikki-Harri398,9461.32%14.Järvenpää Janne-Olli372,8041.24%15.Ementor Norge As269,2990.89%16.Laiho Jari Olavi266,8510.88%17.Gerdt Aino-Maija180,0000.60%18.Myllys Mikko Juhani176,9810.59%19.Nurmi Mika139,5530.46%	8.	Ärje Matias Juhanpoika	946,278	3.14%	11.     Jokinen Klaus Antero     564,111     1.87%       12.     Muukkonen Teemu Heikki     507,468     1.68%       13.     Kukkonen Heikki-Harri     398,946     1.32%       14.     Järvenpää Janne-Olli     372,804     1.24%       15.     Ementor Norge As     269,299     0.89%       16.     Laiho Jari Olavi     266,851     0.88%       17.     Gerdt Aino-Maija     180,000     0.60%       18.     Myllys Mikko Juhani     176,981     0.59%       19.     Nurmi Mika     139,553     0.46%	9.	Luostarinen Juha Markku T	929,438	3.08%	12.     Muukkonen Teemu Heikki     507,468     1.68%       13.     Kukkonen Heikki-Harri     398,946     1.32%       14.     Järvenpää Janne-Olli     372,804     1.24%       15.     Ementor Norge As     269,299     0.89%       16.     Laiho Jari Olavi     266,851     0.88%       17.     Gerdt Aino-Maija     180,000     0.60%       18.     Myllys Mikko Juhani     176,981     0.59%       19.     Nurmi Mika     139,553     0.46%	10.	Riski Tuomas Mikael	865,052	2.87%	13.     Kukkonen Heikki-Harri     398,946     1.32%       14.     Järvenpää Janne-Olli     372,804     1.24%       15.     Ementor Norge As     269,299     0.89%       16.     Laiho Jari Olavi     266,851     0.88%       17.     Gerdt Aino-Maija     180,000     0.60%       18.     Myllys Mikko Juhani     176,981     0.59%       19.     Nurmi Mika     139,553     0.46%	11.	Jokinen Klaus Antero	564,111	1.87%	14.Järvenpää Janne-Olli372,8041.24%15.Ementor Norge As269,2990.89%16.Laiho Jari Olavi266,8510.88%17.Gerdt Aino-Maija180,0000.60%18.Myllys Mikko Juhani176,9810.59%19.Nurmi Mika139,5530.46%	12.	Muukkonen Teemu Heikki	507,468	1.68%	15.Ementor Norge As269,2990.89%16.Laiho Jari Olavi266,8510.88%17.Gerdt Aino-Maija180,0000.60%18.Myllys Mikko Juhani176,9810.59%19.Nurmi Mika139,5530.46%	13.	Kukkonen Heikki-Harri	398,946	1.32%	16.     Laiho Jari Olavi     266,851     0.88%       17.     Gerdt Aino-Maija     180,000     0.60%       18.     Myllys Mikko Juhani     176,981     0.59%       19.     Nurmi Mika     139,553     0.46%	14.	Järvenpää Janne-Olli	372,804	1.24%	17.Gerdt Aino-Maija180,0000.60%18.Myllys Mikko Juhani176,9810.59%19.Nurmi Mika139,5530.46%	15.	Ementor Norge As	269,299	0.89%	18.   Myllys Mikko Juhani   176,981   0.59%     19.   Nurmi Mika   139,553   0.46%	16.	Laiho Jari Olavi	266,851	0.88%	19. Nurmi Mika 139,553 0.46%	17.	Gerdt Aino-Maija	180,000	0.60%		18.	Myllys Mikko Juhani	176,981	0.59%	20.Hervonen Antti Henrikki133,8800.44%	19.	Nurmi Mika	139,553	0.46%		20.	Hervonen Antti Henrikki	133,880	0.44%
	Tilman Tuomo Tapani	2,747,492	9.11%																																																																																																															
4.     Laiho Rami Tapani     1,489,888     4.94%       5.     Linturi Kaija and Risto     1,367,011     4.53%       R. Linturi Oyj     539,707     1.79%       Linturi Kaija     440,000     1.46%       Linturi Risto     387,304     1.28%       6.     Mäki Antti-Jussi     1,310,201     4.34%       7.     Lampi Mikko Olavi     1,045,543     3.47%       8.     Ärje Matias Juhanpoika     946,278     3.14%       9.     Luostarinen Juha Markku T     929,438     3.08%       10.     Riski Tuomas Mikael     865,052     2.87%       11.     Jokinen Klaus Antero     564,111     1.87%       12.     Muukkonen Teemu Heikki     507,468     1.68%       13.     Kukkonen Heikki-Harri     398,946     1.32%       14.     Järvenpää Janne-Olli     372,804     1.24%       15.     Ementor Norge As     269,299     0.89%       16.     Laiho Jari Olavi     266,851     0.88%       17.     Gerdt Aino-Maija     180,000     0.60%       18.     Myllys Mikko Juhani     176,981     0.59% </td <td></td> <td>Mpire Capital Oy</td> <td>139,285</td> <td>0.46%</td>		Mpire Capital Oy	139,285	0.46%																																																																																																														
5.     Linturi Kaija and Risto     1,367,011     4.53%       R. Linturi Oyj     539,707     1.79%       Linturi Kaija     440,000     1.46%       Linturi Risto     387,304     1.28%       6.     Mäki Antti-Jussi     1,310,201     4.34%       7.     Lampi Mikko Olavi     1,045,543     3.47%       8.     Ärje Matias Juhanpoika     946,278     3.14%       9.     Luostarinen Juha Markku T     929,438     3.08%       10.     Riski Tuomas Mikael     865,052     2.87%       11.     Jokinen Klaus Antero     564,111     1.87%       12.     Muukkonen Teemu Heikki     507,468     1.68%       13.     Kukkonen Heikki-Harri     398,946     1.32%       14.     Järvenpää Janne-Olli     372,804     1.24%       15.     Ementor Norge As     269,299     0.89%       16.     Laiho Jari Olavi     266,851     0.88%       17.     Gerdt Aino-Maija     180,000     0.60%       18.     Myllys Mikko Juhani     176,981     0.59%       19.     Nurmi Mika     139,553     0.46% </td <td>3.</td> <td>Salminen Jyrki Kalle Tapio</td> <td>2,747,492</td> <td>9.11%</td>	3.	Salminen Jyrki Kalle Tapio	2,747,492	9.11%																																																																																																														
R. Linturi Oyj     539,707     1.79%       Linturi Kaija     440,000     1.46%       Linturi Risto     387,304     1.28%       6.     Mäki Antti-Jussi     1,310,201     4.34%       7.     Lampi Mikko Olavi     1,045,543     3.47%       8.     Ärje Matias Juhanpoika     946,278     3.14%       9.     Luostarinen Juha Markku T     929,438     3.08%       10.     Riski Tuomas Mikael     865,052     2.87%       11.     Jokinen Klaus Antero     564,111     1.87%       12.     Muukkonen Teemu Heikki     507,468     1.68%       13.     Kukkonen Heikki-Harri     398,946     1.32%       14.     Järvenpää Janne-Olli     372,804     1.24%       15.     Ementor Norge As     269,299     0.89%       16.     Laiho Jari Olavi     266,851     0.88%       17.     Gerdt Aino-Maija     180,000     0.60%       18.     Myllys Mikko Juhani     176,981     0.59%       19.     Nurmi Mika     139,553     0.46%	4.	Laiho Rami Tapani	1,489,888	4.94%																																																																																																														
Linturi Kaija440,0001.46%Linturi Risto387,3041.28%6.Mäki Antti-Jussi1,310,2014.34%7.Lampi Mikko Olavi1,045,5433.47%8.Ärje Matias Juhanpoika946,2783.14%9.Luostarinen Juha Markku T929,4383.08%10.Riski Tuomas Mikael865,0522.87%11.Jokinen Klaus Antero564,1111.87%12.Muukkonen Teemu Heikki507,4681.68%13.Kukkonen Heikki-Harri398,9461.32%14.Järvenpää Janne-Olli372,8041.24%15.Ementor Norge As269,2990.89%16.Laiho Jari Olavi266,8510.88%17.Gerdt Aino-Maija180,0000.60%18.Myllys Mikko Juhani176,9810.59%19.Nurmi Mika139,5530.46%	5.	Linturi Kaija and Risto	1,367,011	4.53%																																																																																																														
Linturi Risto387,3041.28%6.Mäki Antti-Jussi1,310,2014.34%7.Lampi Mikko Olavi1,045,5433.47%8.Ärje Matias Juhanpoika946,2783.14%9.Luostarinen Juha Markku T929,4383.08%10.Riski Tuomas Mikael865,0522.87%11.Jokinen Klaus Antero564,1111.87%12.Muukkonen Teemu Heikki507,4681.68%13.Kukkonen Heikki-Harri398,9461.32%14.Järvenpää Janne-Olli372,8041.24%15.Ementor Norge As269,2990.89%16.Laiho Jari Olavi266,8510.88%17.Gerdt Aino-Maija180,0000.60%18.Myllys Mikko Juhani176,9810.59%19.Nurmi Mika139,5530.46%		R. Linturi Oyj	539,707	1.79%																																																																																																														
6.Mäki Antti-Jussi1,310,2014.34%7.Lampi Mikko Olavi1,045,5433.47%8.Ärje Matias Juhanpoika946,2783.14%9.Luostarinen Juha Markku T929,4383.08%10.Riski Tuomas Mikael865,0522.87%11.Jokinen Klaus Antero564,1111.87%12.Muukkonen Teemu Heikki507,4681.68%13.Kukkonen Heikki-Harri398,9461.32%14.Järvenpää Janne-Olli372,8041.24%15.Ementor Norge As269,2990.89%16.Laiho Jari Olavi266,8510.88%17.Gerdt Aino-Maija180,0000.60%18.Myllys Mikko Juhani176,9810.59%19.Nurmi Mika139,5530.46%		Linturi Kaija	440,000	1.46%																																																																																																														
7.     Lampi Mikko Olavi     1,045,543     3.47%       8.     Ärje Matias Juhanpoika     946,278     3.14%       9.     Luostarinen Juha Markku T     929,438     3.08%       10.     Riski Tuomas Mikael     865,052     2.87%       11.     Jokinen Klaus Antero     564,111     1.87%       12.     Muukkonen Teemu Heikki     507,468     1.68%       13.     Kukkonen Heikki-Harri     398,946     1.32%       14.     Järvenpää Janne-Olli     372,804     1.24%       15.     Ementor Norge As     269,299     0.89%       16.     Laiho Jari Olavi     266,851     0.88%       17.     Gerdt Aino-Maija     180,000     0.60%       18.     Myllys Mikko Juhani     176,981     0.59%       19.     Nurmi Mika     139,553     0.46%		Linturi Risto	387,304	1.28%																																																																																																														
8.     Ärje Matias Juhanpoika     946,278     3.14%       9.     Luostarinen Juha Markku T     929,438     3.08%       10.     Riski Tuomas Mikael     865,052     2.87%       11.     Jokinen Klaus Antero     564,111     1.87%       12.     Muukkonen Teemu Heikki     507,468     1.68%       13.     Kukkonen Heikki-Harri     398,946     1.32%       14.     Järvenpää Janne-Olli     372,804     1.24%       15.     Ementor Norge As     269,299     0.89%       16.     Laiho Jari Olavi     266,851     0.88%       17.     Gerdt Aino-Maija     180,000     0.60%       18.     Myllys Mikko Juhani     176,981     0.59%       19.     Nurmi Mika     139,553     0.46%	6.	Mäki Antti-Jussi	1,310,201	4.34%																																																																																																														
9.     Luostarinen Juha Markku T     929,438     3.08%       10.     Riski Tuomas Mikael     865,052     2.87%       11.     Jokinen Klaus Antero     564,111     1.87%       12.     Muukkonen Teemu Heikki     507,468     1.68%       13.     Kukkonen Heikki-Harri     398,946     1.32%       14.     Järvenpää Janne-Olli     372,804     1.24%       15.     Ementor Norge As     269,299     0.89%       16.     Laiho Jari Olavi     266,851     0.88%       17.     Gerdt Aino-Maija     180,000     0.60%       18.     Myllys Mikko Juhani     176,981     0.59%       19.     Nurmi Mika     139,553     0.46%	7.	Lampi Mikko Olavi	1,045,543	3.47%																																																																																																														
10.Riski Tuomas Mikael865,0522.87%11.Jokinen Klaus Antero564,1111.87%12.Muukkonen Teemu Heikki507,4681.68%13.Kukkonen Heikki-Harri398,9461.32%14.Järvenpää Janne-Olli372,8041.24%15.Ementor Norge As269,2990.89%16.Laiho Jari Olavi266,8510.88%17.Gerdt Aino-Maija180,0000.60%18.Myllys Mikko Juhani176,9810.59%19.Nurmi Mika139,5530.46%	8.	Ärje Matias Juhanpoika	946,278	3.14%																																																																																																														
11.     Jokinen Klaus Antero     564,111     1.87%       12.     Muukkonen Teemu Heikki     507,468     1.68%       13.     Kukkonen Heikki-Harri     398,946     1.32%       14.     Järvenpää Janne-Olli     372,804     1.24%       15.     Ementor Norge As     269,299     0.89%       16.     Laiho Jari Olavi     266,851     0.88%       17.     Gerdt Aino-Maija     180,000     0.60%       18.     Myllys Mikko Juhani     176,981     0.59%       19.     Nurmi Mika     139,553     0.46%	9.	Luostarinen Juha Markku T	929,438	3.08%																																																																																																														
12.     Muukkonen Teemu Heikki     507,468     1.68%       13.     Kukkonen Heikki-Harri     398,946     1.32%       14.     Järvenpää Janne-Olli     372,804     1.24%       15.     Ementor Norge As     269,299     0.89%       16.     Laiho Jari Olavi     266,851     0.88%       17.     Gerdt Aino-Maija     180,000     0.60%       18.     Myllys Mikko Juhani     176,981     0.59%       19.     Nurmi Mika     139,553     0.46%	10.	Riski Tuomas Mikael	865,052	2.87%																																																																																																														
13.     Kukkonen Heikki-Harri     398,946     1.32%       14.     Järvenpää Janne-Olli     372,804     1.24%       15.     Ementor Norge As     269,299     0.89%       16.     Laiho Jari Olavi     266,851     0.88%       17.     Gerdt Aino-Maija     180,000     0.60%       18.     Myllys Mikko Juhani     176,981     0.59%       19.     Nurmi Mika     139,553     0.46%	11.	Jokinen Klaus Antero	564,111	1.87%																																																																																																														
14.Järvenpää Janne-Olli372,8041.24%15.Ementor Norge As269,2990.89%16.Laiho Jari Olavi266,8510.88%17.Gerdt Aino-Maija180,0000.60%18.Myllys Mikko Juhani176,9810.59%19.Nurmi Mika139,5530.46%	12.	Muukkonen Teemu Heikki	507,468	1.68%																																																																																																														
15.Ementor Norge As269,2990.89%16.Laiho Jari Olavi266,8510.88%17.Gerdt Aino-Maija180,0000.60%18.Myllys Mikko Juhani176,9810.59%19.Nurmi Mika139,5530.46%	13.	Kukkonen Heikki-Harri	398,946	1.32%																																																																																																														
16.     Laiho Jari Olavi     266,851     0.88%       17.     Gerdt Aino-Maija     180,000     0.60%       18.     Myllys Mikko Juhani     176,981     0.59%       19.     Nurmi Mika     139,553     0.46%	14.	Järvenpää Janne-Olli	372,804	1.24%																																																																																																														
17.Gerdt Aino-Maija180,0000.60%18.Myllys Mikko Juhani176,9810.59%19.Nurmi Mika139,5530.46%	15.	Ementor Norge As	269,299	0.89%																																																																																																														
18.   Myllys Mikko Juhani   176,981   0.59%     19.   Nurmi Mika   139,553   0.46%	16.	Laiho Jari Olavi	266,851	0.88%																																																																																																														
19. Nurmi Mika 139,553 0.46%	17.	Gerdt Aino-Maija	180,000	0.60%																																																																																																														
	18.	Myllys Mikko Juhani	176,981	0.59%																																																																																																														
20.Hervonen Antti Henrikki133,8800.44%	19.	Nurmi Mika	139,553	0.46%																																																																																																														
	20.	Hervonen Antti Henrikki	133,880	0.44%																																																																																																														

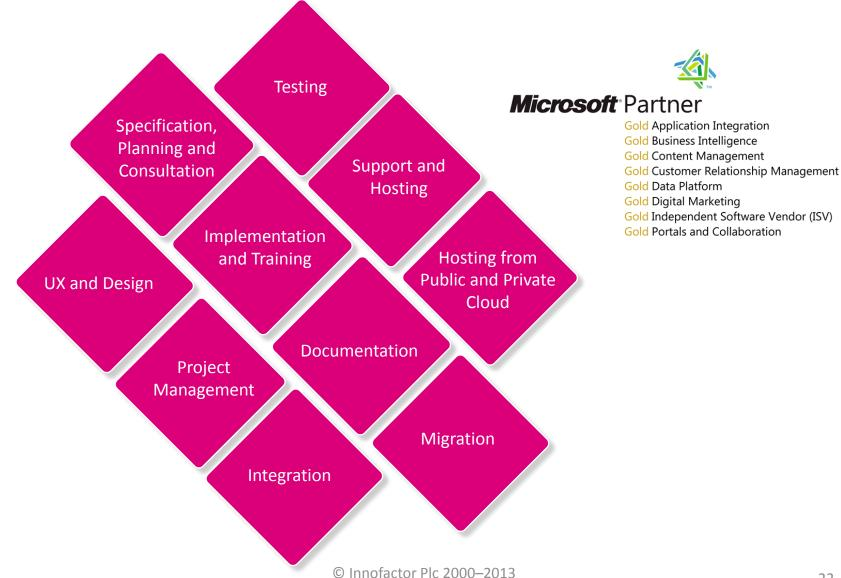
© Innofactor Plc 2000–2013



## Appendices

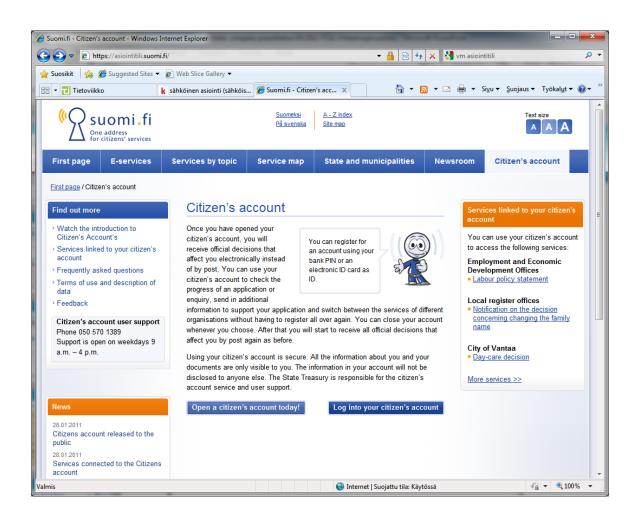


## All critical IT services under the same roof



## Case: State Treasury – Citizen's Account

- "One address for all citizen's services"
- All decisions by public authorities easily to all citizens either from portal, e-mail or SMS
- Personal service history available for the citizen
- A secure way to communicate with all authorities
- **O** 24/7 service



## Case: Metso

- Electronic services for Metso brand management
- Enables managing all brand related materials, information and communication
- Includes several dynamic templates for versatile material production



## Case: Energy Market Authority

- Tools for bidding electricity providers
- Electricity prices and comparisons
- Timely information about electricity sellers' campaigns

🥖 Jämförelse av elpri	iser - Windows Interne	et Explorer								x
🕒 🗢 💌 🙋 htt	tp://www.sahkonhinta	a.fi/results			-	· 🗟 😽 🗙	🚼 energiamarkkir	navirasto		<mark>ب</mark>
🖕 Suosikit 🛛 👍 🏻	🏉 Suggested Sites 👻	🖉 Web Slice Gallery	•							
🔠 🕶 🔁 Tietoviikk	:0	🕻 sähköinen asiointi (s	ähköi 🏉	Jämförelse av	elpriser X	🏠 <b>-</b> 🔊 -	🖃 🖶 👻 Si <u>v</u> u 🔻	<u>S</u> uojaus <del>•</del>	Työkal <u>u</u> t 🔻 (	<b>∂</b> • <sup>≫</sup>
		ja.								<u>^</u>
	Energ	jiamarkkinavirasto imarknadsverket			H 10					
_	211 CT 1							8		
_	Jamforelse av	elpriser - Sok pris	suppgitter	- Resultate	n av prisjämförelse	en		Skriv ut		E
[ [	1/2									
	Kayttamasi r	nakuehdot:_sv								
	Årsförbrukning	(kWh) everantörernas el	15000 Obogräps:	- d						
	Säkringsstorlek		3x25A	au						
	Förbrukningsstä		Permanen	t bostad						
	PRECISERA JÄ	MFÖRELSEN IN	IFORMATIO	n om förnyb.	ARA ENERGIKÄLLOR					
	Produkter som gäller tillsvidare (21.2.2011)					·				
	Säljare	Produktnamn	Totalt €/år		Ursprunget till leverantörernas el	Produkts ursprung	Erbjudandets utgångsdatum			
	Market Energia Sähkönmyynti Oy	Market Basic	866,88	5,78		) (	Tillsvidare ikraft varande			
	Vaasan Sähkö Oy	<u>Yleissähkö tarjous</u>	970,20	6,47			Tillsvidare ikraft varande			
	Kokkolan Energia	<u>Yleissähkö U</u>	994,86	6,63			Tillsvidare ikraft varande			
	Kokkolan Energia	Ekoyleissähkö U	1006,98	6,71			Tillsvidare ikraft varande			
	Jyväskylän Energia Oy	<u>Yleissähkö</u> toistaiseksi voimassa	1010,94	6,74	_		Tillsvidare ikraft varande			
	Kokkolan Energia	<u>Tuuliyleissähkö U</u>	1019,10	6,79			Tillsvidare ikraft varande			
	Korpelan Voima Kuntayhtymä	Yleiskorpela	1027,50	6,85			Tillsvidare ikraft varande			
	VAPO Oy	<u>Vapo Kotimainen</u> <u>yksiaika 2</u>	1034,40	6,90			Tillsvidare ikraft varande			
	Haminan Energia	Yksiaika	1035,00	6,90			Tillsvidare ikraft			-
Valmis					😜 Internet   Suojattu	u tila: Käytössä		4	▼ € 100%	<b>, -</b>

## **INDOFACTOR**<sup>®</sup> Your Partner. Your Solution.<sup>™</sup>

© Innofactor Plc 2000–2013